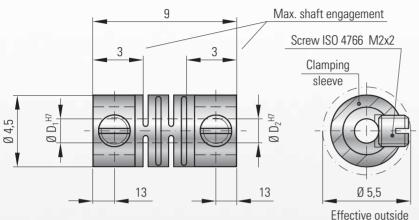
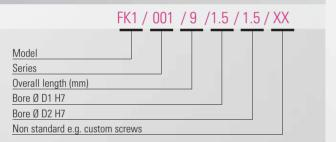
MODEL FK1 001/9

TECHNICAL SPECIFICATIONS



diameter, including screw head

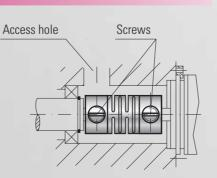
Ordering example



Model FK1 001/9				Series
Rated torque		(Ncm)	T _{KN}	1
Standard bore H7		(mm)	D _{1/} D ₂	1.5 / 1.5 or 2 / 1.5 additional bore diameters available upon request
Moment of inertia		(gcm ²)	J_{total}	5.39
Approximate weight		(g)		0.47
Torsional stiffness		(Ncm/rad)	Ст	23 (measured at +20° C)
Axial	-{]] []]- •	±(mm)		0.2
Lateral		± (mm)	max. values	0.1
Angular		± (degree)		1.5

Dismounting

To dismount the coupling, simply loosen the setscrews. The coupling can now be removed from the shaft.





MICROFLEX with clamping rings

Features:

- extremely compact design
- compensates for 3 types of misalignment
- backlash free
- vibration damping

Material:

Flexible element made from polyamide; clamping rings made from stainless steel

Design:

The flexible element is molded and includes the shaft bores; ISO 4766 screws are threaded into the clamping rings

Temperature range: -35 to +90° C (-31 to +194° F)

Speeds: maximum 20,000 rpm

Service life:

Maintenance free with infinite life when operated within the technical specifications

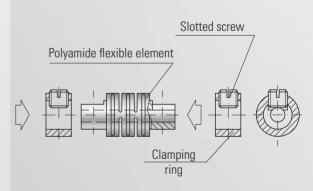
Fit tolerance:

Overall clearance between hub and shaft 0.01-0.025 mm

Custom Solutions:

The effective outside diameter can be reduced by using a shaft with a flat. Custom M2 x 1.5 screws can also be used to reduce the effective diameter of the coupling to 4.5 mm (additional charge)

Coupling Design & Assembly



The set screw is securely guided through the clamping ring, which is partially supported by the flexible element. The set screw contacts the shaft directly.

A flat on the shaft can improve the torque transmission.

Caution: Always use proper tools to tighten the set screws